David S. Meyer (admitted *pro hac vice*) Jessica C. Peet (admitted *pro hac vice*)

VINSON & ELKINS LLP

The Grace Building

1114 Avenue of the Americas, 32nd Floor

New York, New York 10036-7708

Telephone: (212) 237-0000 Facsimile: (212) 237-0100

Michael A. Condyles (VA 27807) Peter J. Barrett (VA 46179) Jeremy S. Williams (VA 77469)

KUTAK ROCK LLP

901 East Byrd Street, Suite 1000 Richmond, Virginia 23219-4071 Telephone: (804) 644-1700 Facsimile: (804) 783-6192 Matthew J. Pyeatt (admitted *pro hac vice*) Trevor G. Spears (admitted *pro hac vice*)

VINSON & ELKINS LLP

Trammell Crow Center 2001 Ross Avenue, Suite 3900

Dallas, Texas 75201

Telephone: (214) 220-7700 Facsimile: (214) 220-7716

Proposed Co-Counsel to the Debtors and Debtors in Possession

# IN THE UNITED STATES BANKRUPTCY COURT FOR THE EASTERN DISTRICT OF VIRGINIA ALEXANDRIA DIVISION

Chapter 11
Case No. 24-10453 (BFK)
(Jointly Administered)

# GLOBAL NOTES AND STATEMENTS OF LIMITATIONS, METHODOLOGY, AND DISCLAIMERS REGARDING THE DEBTORS' MONTHLY OPERATING REPORT FOR MARCH 2024

On March 12, 2024 (the "Petition Date"), Enviva Inc. ("Enviva") and certain of its subsidiaries (such subsidiaries, each a "Debtor," collectively with Enviva, the "Debtors"), filed voluntary petitions for relief under chapter 11 of title 11 of the United States Code (the "Bankruptcy Code") in the United States Bankruptcy Court for the Eastern District of Virginia (the "Bankruptcy Court"), thereby commencing the instant cases (the "Chapter 11 Cases"). The Debtors are authorized to operate their businesses and manage their properties as debtors in possession pursuant to sections 1107(a) and 1108 of the Bankruptcy Code. On March 14, 2024, the Bankruptcy Court entered an order authorizing the joint administration of these Chapter 11 Cases pursuant to rule 1015(b) of the Federal Rules of Bankruptcy

Due to the large number of Debtors in these jointly administered chapter 11 cases, a complete list of the Debtor entities and the last four digits of their federal tax identification numbers is not provided herein. A complete list may be obtained on the website of the Debtors' claims and noticing agent at www.kccllc.net/enviva. The location of the Debtors' corporate headquarters is: 7272 Wisconsin Avenue, Suite 1800, Bethesda, MD 20814.



Procedure (the "*Bankruptcy Rules*"). On March 25, 2024, the Office of the United States Trustee for the Eastern District of Virginia (the "*U.S. Trustee*") appointed an official committee of unsecured creditors pursuant to section 1102 of the Bankruptcy Code.

The following notes and statements of limitations should be referred to, and referenced in connection with, any review of the MORs (as defined below).

1. Basis of Presentation. Each of the Debtors is filing its monthly operating report (each an "MOR" and, collectively, the "MORs") solely for purposes of complying with the monthly operating requirements applicable in the Debtors' Chapter 11 Cases. The MORs are in a format acceptable to the U.S. Trustee. The MORs should not be relied upon by any persons for information relating to current or future financial condition, events, or performance of any of the Debtors or their affiliates, as the results of operations contained herein are not necessarily indicative of results which may be expected from any other period or for the full year, and may not necessarily reflect the combined results of operations, financial position, and schedule of receipts and disbursements in the future.

The MORs are unaudited and have not been prepared in accordance with accounting principles generally accepted in the United States of America ("*U.S. GAAP*") and do not include all the information and footnotes required by U.S. GAAP. The MORs are not intended to reconcile to any other financial statements of Enviva, any of the Debtors, or any of their affiliates.

The financial information contained herein is presented per the Debtors' books and records without, among other things, all adjustments or reclassification that may be necessary or typical with respect to consolidating financial statements or in accordance with U.S. GAAP. Because the Debtors' accounting systems, policies, and practices were developed to produce consolidated financial statements, rather than financial statements by legal entity, it is possible that not all assets, liabilities, income or expenses have been recorded on the correct legal entity. Amounts reported in the MORs do not include intercompany eliminations for account balances and activity among Debtors and non-Debtor affiliates. Given that the Debtors do not have processes in place to close their books and records during the middle of the month, a number of assumptions and estimates were required to split between prepetition and postpetition balances for the month of March 2024. In certain cases, tax provisions for the Debtors are calculated on a consolidated basis. In such cases, related tax balances and activities are included in Enviva's MOR.

This information has not been subjected to procedures that would typically be applied to financial information presented in accordance with U.S. GAAP or any other recognized financial reporting framework, and upon application of such procedures, the Debtors believe that the financial information could be subject to changes, and these changes could be material.

The results of operations contained herein are not necessarily indicative of results that may be expected from any other period or for the full year and may not necessarily reflect the consolidated results of operations and financial position of the Debtors in the future.

For the reasons discussed above, there can be no assurance that the financial information presented herein is complete, and readers are strongly cautioned not to place undue reliance on the MORs.

- **2. Reporting Period.** Unless otherwise noted herein, the MORs generally reflect the Debtors' books and records and financial activity occurring during the applicable reporting period. Except as otherwise noted, no adjustments have been made for activity occurring after the close of the reporting period.
- 3. Accounts Payable and Disbursement Systems. Cash is received and disbursed by the Debtors in a manner consistent with the Debtors' historical cash management practices, as described in the Motion of Debtors for Entry of Interim and Final Orders (I) Authorizing the Debtors to (A) Maintain the Cash Management System, (B) Continue Using Existing Business Forms, and (C) Continue Intercompany Transfers, (II) Providing Administrative Expense Priority Status for Postpetition Intercompany Claims, and (III) Granting Related Relief [Docket No. 13].
- **4. Accuracy.** The financial information disclosed herein was not prepared in accordance with federal or state securities laws or other applicable non-bankruptcy laws or in lieu of complying with any periodic reporting requirements thereunder. To the extent applicable, persons and entities trading, or otherwise purchasing, selling, or transferring the claims against or equity interests, in the Debtors<sup>2</sup> should evaluate this financial information in light of the purposes for which it was prepared and the caveats contained herein. The Debtors and their advisors are not liable for, and undertake no responsibility to indicate, variations from securities laws herein or for any evaluations of the Debtors based on this financial information or any other information.
- 5. DIP Financing. On March 15, 2024, the Debtors entered into that certain Debtor-in-Possession Credit and Note Purchase Agreement providing for a debtor-in-possession term loan and notes facility of \$500,000,000 (the "DIP Financing"). On March 14, 2024, the Bankruptcy Court entered the Interim Order (I) Authorizing the Debtors to (A) Obtain Postpetition Financing and (B) Use Cash Collateral, (II) Granting Liens and Providing Superpriority Administrative Expense Claims, (III) Granting Adequate Protection to Prepetition Secured Parties, (IV) Modifying the Automatic Stay, and (V) Granting Related Relief [Docket No. 103] (the "Interim DIP Order") approving the DIP Financing on an interim

See also the procedures and restrictions pursuant to the Final Order (I) Establishing Notification Procedures; (II) Approving Restrictions on Certain Transfers of Common Stock of the Debtors' Estates and Claiming a Worthless Equity Deduction; and (III) Granting Related Relief [Docket No. 327].

basis, and on May 3, 2024, the Bankruptcy Court entered the Final Order (I) Authorizing the Debtors to (A) Obtain Postpetition Financing and (B) Use Cash Collateral, (II) Granting Liens and Providing Superpriority Administrative Expense Claims, (III) Granting Adequate Protection to Prepetition Secured Parties, (IV) Modifying the Automatic Stay, and (V) Granting Related Relief [Docket No. 458] (the "Final DIP Order," and together with the Interim DIP Order, the "DIP Orders") approving the DIP Financing on a final basis. Please see the DIP Orders for additional detail.

- **6.** Payment of Prepetition Claims Pursuant to First Day Orders. On March 14, 2024, the Bankruptcy Court entered interim orders authorizing the Debtors to pay, on an interim basis, certain prepetition claims and expenses (the "First Day Orders"), and as of the date hereof, the Bankruptcy Court has approved the First Day Orders on a final basis. To the extent any payments were made on account of prepetition claims following the commencement of these Chapter 11 Cases pursuant to the authority granted to the Debtors by the Bankruptcy Court under the First Day Orders, such payments have been included in the MORs.
- 7. **Reservation of Rights.** The Debtors reserve all rights to amend or supplement the MORs in all respects, as may be necessary or appropriate. Nothing contained in the MORs shall constitute a waiver of any of the Debtors' rights or an admission with respect to their Chapter 11 Cases.

## 8. Specific MOR Disclosures.

## Notes to Part 1:

- Due to the timing of receipt of bank statements, the general ledger cash balance may differ from the book bank balance. Section 1C reflects bank disbursements.
- Cash balances include short-term restricted cash that may not be under the direct control of the Debtors. For the avoidance of doubt, long-term restricted cash is not included in Part 1 but is reflected in the "Total Assets" in Part 2 and as a long-term restricted cash asset in the supporting balance sheet schedule.
- The Debtors have not included "Intercompany Receipts and Disbursements" in 1B and 1C, respectively, as specified within the MOR instructions (Instructions for UST Form 11-MOR: Monthly Operating Report and Support Documentation). The net intercompany cash activity between Debtors will be presented within the Statement of Cash Receipts and Disbursements supplemental schedule. Cash activity between Debtors and Non-Debtors is reflected within the total receipts and disbursements in 1B and 1C, respectively.

## **Notes to Part 2**

• Because the Debtors' existing recording systems were not designed to distinguish between pre- and postpetition liabilities, the Debtors have commenced a process to distinguish between pre- and postpetition liabilities based on application of a materiality threshold, which is reflected in this MOR. As the Debtors continue this process and additional information becomes available, the allocation of liabilities between prepetition and postpetition periods may change.

- Prepetition liabilities reflect liabilities included in "Liabilities Subject to Compromise" on the Debtors' balance sheets, as well as other liabilities which may be uncompromised pursuant to the relief granted via the Debtors' various interim and final First Day Orders.
- Solely for purposes of this MOR, "Liabilities Subject to Compromise", as reported on the balance sheets, includes the full amount of all of the prepetition unsecured liabilities of the Debtors. The Debtors' inclusion or exclusion of any amounts in the presentation of "Liabilities Subject to Compromise" in the balance sheets is done solely for expediency in preparing this MOR pursuant to the Debtors' reporting obligations and does not indicate a view, of the Debtors or of any other person, as to whether and to what extent the respective liabilities may be impaired.
- Secured and unsecured debt may have multiple Debtor issuers. In certain of these cases, the corresponding liabilities are only presented on a single Debtor entity, which is consistent with Enviva's books and records. Additionally, the "Prepetition Secured Debt" in the MOR form is inclusive of the outstanding principal amount, accrued interest, unamortized debt issuance costs, discounts and premiums.
- The Debtors are currently assessing the accounting impacts of the rejection of executory contracts and unexpired leases. Such rejections have not yet been accounted for as of the end of the reporting period.
- Intercompany receivable and payable balances reflect the stand-alone legal entity values and do not include intercompany eliminations. The balances reflect the net receivable or payable between a legal entity pair.
- Investments in related-party entities are presented within "Other Long-Term Assets" and reflect the recorded book value as of the end of the reporting period.

## **Notes to Part 4:**

- The activity presented reflects the stand-alone legal entity values and do not include intercompany eliminations.
- The MOR has not been subjected to certain income tax provision procedures that would typically be applied at fiscal year-end. The information presented herein may materially differ if such procedures were applied.

## **Notes to Part 5:**

• The Debtors will pay retained professionals in accordance with the *Order (I) Establishing Procedures for Interim Compensation and Reimbursement of Expenses for Retained Professionals and (II) Granting Related Relief* [Docket No. 317].

## Note to Part 6:

- In the ordinary course of business, the Debtors collect, withhold, and incur taxes and governmental fees, including franchise taxes, income taxes, production and severance taxes, property taxes, and sales and uses taxes (collectively, the "Taxes and Fees").
- On April 12, 2024, the Bankruptcy Court entered the *Final Order (I) Authorizing the Payment of Certain Prepetition Taxes and Fees and (II) Granting Related Relief* [Docket No. 322] authorizing, among other things, the Debtors to pay all prepetition Taxes and Fees.

## Notes to Part 7:

- Pursuant to the relief granted via the Debtors' various First Day Orders, the Debtors have made payments on prepetition debts as they become due in the ordinary course of business. The Debtors provide individualized reporting on the information specified in question 7a under certain First Day Orders to certain parties in interest, including the US Trustee and the official committee of unsecured creditors. Such reporting has not been reproduced for purposes of these MORs.
- Pursuant to the Order (I) Authorizing the Debtors To Retain and Compensate Professionals Utilized In The Ordinary Course Of Business and (II) Granting Related Relief [Docket No. 318], the Debtors are permitted to pay ordinary course professionals without further court approval.

# UNITED STATES BANKRUPTCY COURT

Reporting Period Ended: 03/31/2024 Petition Date: 03/12/2024  Months Pending: Industry Classification: 3 2  Reporting Method: Accrual Basis Cash Basis Debtor's Full-Time Employees (current): 0  Debtor's Full-Time Employees (as of date of order for relief): 0  Supporting Documentation (check all that are attached): (For jointly administered debtors, any required schedules must be provided on a non-consolidated basis for each debtor)  Statement of cash receipts and disbursements Balance sheet containing the summary and detail of the assets, liabilities and equity (net worth) or deficit Statement of operations (profit or loss statement)  Accounts receivable aging Postpetition liabilities aging Statement of capital assets Schedule of payments to professionals Schedule of payments to insiders All bank statements and bank reconciliations for the reporting period Description of the assets sold or transferred and the terms of the sale or transfer		Eastern DISTRICT	OF Virginia	
HOLDINGS, LLC  Debtor(s)  Belower Benefit	In Re. ENVIVA MLP INTERNATIONAI	. 8	Case No. 24-10464	
Monthly Operating Report  Reporting Period Ended: 03/31/2024  Months Pending: 1		v	<u> </u>	_
Monthly Operating Report  Reporting Period Ended: 03/31/2024 Petition Date: 03/12/2024  Months Pending: Industry Classification: 3 2  Reporting Method: Accrual Basis  Cash Basis  Debtor's Full-Time Employees (current): 0  Debtor's Full-Time Employees (as of date of order for relief): 0  Supporting Documentation (check all that are attached):  (For jointly administered debtors, any required schedules must be provided on a non-consolidated basis for each debtor)  Statement of cash receipts and disbursements  Balance sheet containing the summary and detail of the assets, liabilities and equity (net worth) or deficit Statement of operations (profit or loss statement)  Accounts receivable aging  Postpetition liabilities aging  Statement of capital assets  Schedule of payments to professionals  Schedule of payments to insiders  All bank statements and bank reconciliations for the reporting period  Description of the assets sold or transferred and the terms of the sale or transfer		§	Lead Case No. 24-10453	_
Reporting Period Ended: 03/31/2024 Petition Date: 03/12/2024  Months Pending: Industry Classification: 3 2  Reporting Method: Accrual Basis Cash Basis Debtor's Full-Time Employees (current): 0  Debtor's Full-Time Employees (as of date of order for relief): 0  Supporting Documentation (check all that are attached): (For jointly administered debtors, any required schedules must be provided on a non-consolidated basis for each debtor)  Statement of cash receipts and disbursements Balance sheet containing the summary and detail of the assets, liabilities and equity (net worth) or deficit Statement of operations (profit or loss statement)  Accounts receivable aging Postpetition liabilities aging Statement of capital assets Schedule of payments to professionals Schedule of payments to insiders All bank statements and bank reconciliations for the reporting period Description of the assets sold or transferred and the terms of the sale or transfer	Debtor(s)	8		
Months Pending: I	Monthly Operating Report		Chapter 11	1
Reporting Method:  Accrual Basis Cash Basis	Reporting Period Ended: 03/31/2024		Petition Date: <u>03/12/2024</u>	_
Debtor's Full-Time Employees (current):  Debtor's Full-Time Employees (as of date of order for relief):  Supporting Documentation (check all that are attached):  (For jointly administered debtors, any required schedules must be provided on a non-consolidated basis for each debtor)  Statement of cash receipts and disbursements  Balance sheet containing the summary and detail of the assets, liabilities and equity (net worth) or deficit  Statement of operations (profit or loss statement)  Accounts receivable aging  Postpetition liabilities aging  Statement of capital assets  Schedule of payments to professionals  Schedule of payments to insiders  All bank statements and bank reconciliations for the reporting period  Description of the assets sold or transferred and the terms of the sale or transfer	Months Pending: 1		Industry Classification: 3 2 1 9	
Supporting Documentation (check all that are attached):  (For jointly administered debtors, any required schedules must be provided on a non-consolidated basis for each debtor)  Statement of cash receipts and disbursements Balance sheet containing the summary and detail of the assets, liabilities and equity (net worth) or deficit Statement of operations (profit or loss statement) Accounts receivable aging Postpetition liabilities aging Statement of capital assets Schedule of payments to professionals Schedule of payments to insiders All bank statements and bank reconciliations for the reporting period Description of the assets sold or transferred and the terms of the sale or transfer	Reporting Method: Ad	ccrual Basis	Cash Basis	
Supporting Documentation (check all that are attached):  (For jointly administered debtors, any required schedules must be provided on a non-consolidated basis for each debtor)  Statement of cash receipts and disbursements  Balance sheet containing the summary and detail of the assets, liabilities and equity (net worth) or deficit  Statement of operations (profit or loss statement)  Accounts receivable aging  Postpetition liabilities aging  Statement of capital assets  Schedule of payments to professionals  Schedule of payments to insiders  All bank statements and bank reconciliations for the reporting period  Description of the assets sold or transferred and the terms of the sale or transfer	Debtor's Full-Time Employees (current):		0	
Statement of cash receipts and disbursements	Debtor's Full-Time Employees (as of date of c	order for relief):	0	
Signature of Responsible Party  Printed Name of Responsible Party	(For jointly administered debtors, any required sch	edules must be provided or sements and detail of the assets, statement)	liabilities and equity (net worth) or deficit period	
05/08/2024  Date  901 East Byrd Street, Suite 1000, Richmond,  23219-4071  Address	Signature of Responsible Party 05/08/2024		Printed Name of Responsible Party  901 East Byrd Street, Suite 1000, Richmond, Virginia 23219-4071	_

STATEMENT: This Periodic Report is associated with an open bankruptcy case; therefore, Paperwork Reduction Act exemption 5 C.F.R. § 1320.4(a)(2) applies.

# Case 24-10453-BFK Doc 490 Filed 05/08/24 Entered 05/08/24 17:51:32 Desc Main Document Page 8 of 24 Debtor's Name ENVIVA MLP INTERNATIONAL HOLDINGS, LLC

	rt 1: Cash Receipts and Disbursements	<b>Current Month</b>	Cumulative
a.	Cash balance beginning of month	\$13,854,218	
b.	Total receipts (net of transfers between accounts)	\$159,098,141	\$159,098,141
c.	Total disbursements (net of transfers between accounts)	\$57,444,871	\$57,444,871
d.	Cash balance end of month (a+b-c)	\$115,507,488	
e.	Disbursements made by third party for the benefit of the estate	\$0	\$0
f.	Total disbursements for quarterly fee calculation (c+e)	\$57,444,871	\$57,444,871
	rt 2: Asset and Liability Status ot generally applicable to Individual Debtors. See Instructions.)	<b>Current Month</b>	
a.	Accounts receivable (total net of allowance)	\$0	
b.	Accounts receivable over 90 days outstanding (net of allowance)	\$0	
c.	Inventory (Book • Market O Other (attach explanation))	\$0	
d	Total current assets	\$147,358,031	
e.	Total assets	\$536,419,554	
f.	Postpetition payables (excluding taxes)	\$160,915,726	
g.	Postpetition payables past due (excluding taxes)	\$0	
h.	Postpetition taxes payable	\$0	
i.	Postpetition taxes past due	\$0	
	Total postpetition debt (f+h)	\$160,915,726	
J.	Prepetition secured debt	\$0	
k.		<u> </u>	
l.	Prepetition priority debt	\$0	
m.	Prepetition unsecured debt	\$376,046,559	
n.	Total liabilities (debt) (j+k+l+m)	\$536,962,285	
0.	Ending equity/net worth (e-n)	\$-542,731	
Pa	rt 3: Assets Sold or Transferred	<b>Current Month</b>	Cumulative
- 0.			
a.	Total cash sales price for assets sold/transferred outside the ordinary course of business	\$0	
	Total cash sales price for assets sold/transferred outside the ordinary course of business  Total payments to third parties incident to assets being sold/transferred	\$0	\$0
a. b.	course of business  Total payments to third parties incident to assets being sold/transferred outside the ordinary course of business	\$0 \$0	
a.	course of business Total payments to third parties incident to assets being sold/transferred		\$0
a. b. c.	course of business  Total payments to third parties incident to assets being sold/transferred outside the ordinary course of business  Net cash proceeds from assets sold/transferred outside the ordinary course of business (a-b)	\$0 \$0	\$0 \$0
<ul><li>a.</li><li>b.</li><li>c.</li></ul>	course of business  Total payments to third parties incident to assets being sold/transferred outside the ordinary course of business  Net cash proceeds from assets sold/transferred outside the ordinary	\$0	\$0 \$0 \$0
<ul><li>a.</li><li>b.</li><li>c.</li></ul>	course of business  Total payments to third parties incident to assets being sold/transferred outside the ordinary course of business  Net cash proceeds from assets sold/transferred outside the ordinary course of business (a-b)  rt 4: Income Statement (Statement of Operations)	\$0 \$0	\$0 \$0 \$0
<ul><li>a.</li><li>b.</li><li>c.</li></ul> <b>Pa</b> <ul><li>(No</li></ul>	course of business  Total payments to third parties incident to assets being sold/transferred outside the ordinary course of business  Net cash proceeds from assets sold/transferred outside the ordinary course of business (a-b)  rt 4: Income Statement (Statement of Operations) of generally applicable to Individual Debtors. See Instructions.)	\$0 \$0 Current Month	\$0 \$0 \$0
a. b. c. Pa (No	course of business  Total payments to third parties incident to assets being sold/transferred outside the ordinary course of business  Net cash proceeds from assets sold/transferred outside the ordinary course of business (a-b)  rt 4: Income Statement (Statement of Operations) of generally applicable to Individual Debtors. See Instructions.)  Gross income/sales (net of returns and allowances)	\$0 \$0 Current Month	\$0 \$0 \$0
a. b. c.  Pa (No. a. b.	course of business  Total payments to third parties incident to assets being sold/transferred outside the ordinary course of business  Net cash proceeds from assets sold/transferred outside the ordinary course of business (a-b)  rt 4: Income Statement (Statement of Operations) of generally applicable to Individual Debtors. See Instructions.)  Gross income/sales (net of returns and allowances)  Cost of goods sold (inclusive of depreciation, if applicable)	\$0 \$0 <b>Current Month</b> \$0 \$0	\$0 \$0 \$0
a. b. c.  Pa (No. a. b. c.	course of business  Total payments to third parties incident to assets being sold/transferred outside the ordinary course of business  Net cash proceeds from assets sold/transferred outside the ordinary course of business (a-b)  rt 4: Income Statement (Statement of Operations) of generally applicable to Individual Debtors. See Instructions.)  Gross income/sales (net of returns and allowances)  Cost of goods sold (inclusive of depreciation, if applicable)  Gross profit (a-b)	\$0 \$0 <b>Current Month</b> \$0 \$0 \$0	\$0 \$0 \$0
a. b. c.  Pa (No. a. b. c. d.	course of business  Total payments to third parties incident to assets being sold/transferred outside the ordinary course of business  Net cash proceeds from assets sold/transferred outside the ordinary course of business (a-b)  **T 4: Income Statement (Statement of Operations)  of generally applicable to Individual Debtors. See Instructions.)  Gross income/sales (net of returns and allowances)  Cost of goods sold (inclusive of depreciation, if applicable)  Gross profit (a-b)  Selling expenses  General and administrative expenses  Other expenses	\$0 \$0  Current Month  \$0 \$0 \$0 \$0 \$0 \$0 \$0 \$0 \$0 \$0 \$55,976	\$0 \$0 \$0
a. b. c. Pa (No. a. b. c. d. e.	course of business  Total payments to third parties incident to assets being sold/transferred outside the ordinary course of business  Net cash proceeds from assets sold/transferred outside the ordinary course of business (a-b)  **rt 4: Income Statement (Statement of Operations) **ot generally applicable to Individual Debtors. See Instructions.)  Gross income/sales (net of returns and allowances)  Cost of goods sold (inclusive of depreciation, if applicable)  Gross profit (a-b)  Selling expenses  General and administrative expenses	\$0 \$0 <b>Current Month</b> \$0 \$0 \$0 \$0	\$0 \$0 \$0
a. b. c. Pa (No. a. b. c. d. e. f.	course of business Total payments to third parties incident to assets being sold/transferred outside the ordinary course of business Net cash proceeds from assets sold/transferred outside the ordinary course of business (a-b)  **T4: Income Statement (Statement of Operations) of generally applicable to Individual Debtors. See Instructions.)  Gross income/sales (net of returns and allowances)  Cost of goods sold (inclusive of depreciation, if applicable)  Gross profit (a-b)  Selling expenses  General and administrative expenses  Other expenses  Depreciation and/or amortization (not included in 4b)  Interest	\$0 \$0  Current Month  \$0 \$0 \$0 \$0 \$0 \$0 \$0 \$0 \$0 \$55,976 \$0 \$0 \$0	\$0 \$0 \$0
a. b. c.  Pa (No. c. d. e. f. g.	course of business  Total payments to third parties incident to assets being sold/transferred outside the ordinary course of business  Net cash proceeds from assets sold/transferred outside the ordinary course of business (a-b)  **rt 4: Income Statement (Statement of Operations) **ot generally applicable to Individual Debtors. See Instructions.)  Gross income/sales (net of returns and allowances)  Cost of goods sold (inclusive of depreciation, if applicable)  Gross profit (a-b)  Selling expenses  General and administrative expenses  Other expenses  Depreciation and/or amortization (not included in 4b)  Interest  Taxes (local, state, and federal)	\$0  \$0  Current Month  \$0  \$0  \$0  \$0  \$0  \$0  \$0  \$0  \$0  \$	\$0 \$0 \$0
a. b. c.  Pa (No a. b. c. d. e. f. g. h.	course of business Total payments to third parties incident to assets being sold/transferred outside the ordinary course of business Net cash proceeds from assets sold/transferred outside the ordinary course of business (a-b)  **T4: Income Statement (Statement of Operations) of generally applicable to Individual Debtors. See Instructions.)  Gross income/sales (net of returns and allowances)  Cost of goods sold (inclusive of depreciation, if applicable)  Gross profit (a-b)  Selling expenses  General and administrative expenses  Other expenses  Depreciation and/or amortization (not included in 4b)  Interest	\$0 \$0  Current Month  \$0 \$0 \$0 \$0 \$0 \$0 \$0 \$0 \$0 \$55,976 \$0 \$0 \$0	\$0 \$0 \$0

Case 24-10453-BFK Doc 490 Filed 05/08/24 Entered 05/08/24 17:51:32 Desc Main Document Page 9 of 24 Debtor's Name ENVIVA MLP INTERNATIONAL HOLDINGS, LLC

Part 5	: Profe	essional Fees and Expenses					
				Approved Current Month	Approved Cumulative	Paid Current Month	Paid Cumulative
a.	Debtor	's professional fees & expenses (bank	ruptcy) Aggregate Total				
	Itemize	ed Breakdown by Firm					
		Firm Name	Role				
	i						
	ii						
	iii						
	iv						
	v						
	vi						
	vii						
	viii						
	ix						
	X						
	xi						
	xii						
	xiii						
	xiv						
	xv						
	xvi						
	xvii						
	xviii						
	xix						
	XX						
	xxi						
	xxii						
	xxiii						
	xxiv						
	xxv						
	xxvi						
	xxvii						
	xxviii						
	xxix						
	xxx						
	xxxi						
	xxxii						
	xxxiii						
	xxxiv						
	xxxv						
	xxxvi						

Case 24-10453-BFK Doc 490 Filed 05/08/24 Entered 05/08/24 17:51:32 Desc Main Document Page 10 of 24 Debtor's Name ENVIVA MLP INTERNATIONAL HOLDINGS, LLC

		ı	I	
xxxvii				
xxxvii				
xxxix				
xl				
xli				
xlii				
xliii				
xliv				
xlv				
xlvi				
xlvii				
xlviii				
xlix				
1				
li				
lii				
liii				
liv				
lv				
lvi				
lvii				
lviii				
lix				
lx				
lxi				
lxii				
lxiii				
lxiv				
lxv				
lxvi				
lxvii				
lxviii				
lxix				
lxx				
lxxi				
lxxii				
lxxiii				
lxxiv				
lxxv				
lxxvi				
lxxvii				
lxxvii				

Case 24-10453-BFK Doc 490 Filed 05/08/24 Entered 05/08/24 17:51:32 Desc Main Document Page 11 of 24 Debtor's Name ENVIVA MLP INTERNATIONAL HOLDINGS, LLC

lxxix			
lxxx			
lxxxi			
lxxxii			
lxxxii			
lxxxiv			
lxxxv			
lxxxvi			
lxxxvi			
lxxxvi			
lxxxix			
xc			
xci			
xcii			
xciii			
xciv			
xcv			
xcvi			
xcvii			
xcviii			
xcix			
c			
ci			

				Approved Current Month	Approved Cumulative	Paid Current Month	Paid Cumulative
b.	Debto	or's professional fees & exper	nses (nonbankruptcy) Aggregate Total				
	Itemi	Itemized Breakdown by Firm					
		Firm Name	Role				
	i						
	ii						
	iii						
	iv						
	v						
	vi						
	vii						
	viii						
	ix						
	х						
	xi						
	xii						
	xiii						
	xiv						

Case 24-10453-BFK Doc 490 Filed 05/08/24 Entered 05/08/24 17:51:32 Desc Main Document Page 12 of 24 Debtor's Name ENVIVA MLP INTERNATIONAL HOLDINGS, LLC

xv			
xvi			
xvii			
xviii			
xix			
xx			
xxi			
xxii			
xxiii			
xxiv			
xxv			
xxvi			
xxvii			
xxviii			
xxix			
xxx			
xxxi			
xxxii			
xxxiii			
xxxiv			
xxxv			
xxxvi			
xxxvii			
xxxvii			
xxxix			
xl			
xli			
xlii			
xliii			
xliv			
xlv			
xlvi			
xlvii			
xlviii			
xlix			
1			
li			
lii			
liii			
liv			
lv			
lvi	 	 	

Case 24-10453-BFK Doc 490 Filed 05/08/24 Entered 05/08/24 17:51:32 Desc Main Document Page 13 of 24 Debtor's Name ENVIVA MLP INTERNATIONAL HOLDINGS, LLC

		I		
lvii				
lviii				
lix				
lx				
lxi				
lxii				
lxiii				
lxiv				
lxv				
lxvi				
lxvii				
lxviii				
lxix				
lxx				
lxxi				
lxxii				
lxxiii				
lxxiv				
lxxv				
lxxvi				
lxxvii				
lxxvii				
lxxix				
lxxx				
lxxxi				
lxxxii				
lxxxii				
lxxxiv				
lxxxv				
lxxxvi				
lxxxvi				
lxxxvi				
lxxxix				
хс				
xci				
xcii				
xciii				
xciv				
xcv				
xcvi				
xcvii				
xcviii				

Case 24-10453-BFK Doc 490 Filed 05/08/24 Entered 05/08/24 17:51:32 Desc Main

Document Page 14 of 24 Debtor's Name ENVIVA MLP INTERNATIONAL HOLDINGS, LLC

	X	cix						
	c							
c.	c. All professional fees and expenses (debtor & committees)			\$0	\$0	\$0	\$0	

Pa	rt 6: Postpetition Taxes	Curi	rent Month	Cumulative
a.	Postpetition income taxes accrued (local, state, and federal)		\$0	\$0
b.	Postpetition income taxes paid (local, state, and federal)		\$0	\$0
c.	Postpetition employer payroll taxes accrued		\$0	\$0
d.	Postpetition employer payroll taxes paid		\$0	\$0
e.	Postpetition property taxes paid		\$0	\$0
f.	Postpetition other taxes accrued (local, state, and federal)		\$0	\$0
g.	Postpetition other taxes paid (local, state, and federal)		\$0	\$0
Pa	rt 7: Questionnaire - During this reporting period:			
a.	Were any payments made on prepetition debt? (if yes, see Instructions)	Yes •	No 🔿	
b.	Were any payments made outside the ordinary course of business without court approval? (if yes, see Instructions)	Yes 🔿	No (•)	
c.	Were any payments made to or on behalf of insiders?	Yes •	No 🔿	
d.	Are you current on postpetition tax return filings?	Yes •	No 🔘	
e.	Are you current on postpetition estimated tax payments?	Yes •	No 🔿	
f.	Were all trust fund taxes remitted on a current basis?	Yes 💿	No 🔘	
g.	Was there any postpetition borrowing, other than trade credit? (if yes, see Instructions)	Yes •	No 🔿	
h.	Were all payments made to or on behalf of professionals approved by the court?	Yes 🔿	No O N/A •	
i.	Do you have: Worker's compensation insurance?	Yes 💿	No 🔘	
	If yes, are your premiums current?	Yes 💿	No O N/A O	(if no, see Instructions)
	Casualty/property insurance?	Yes •	No 🔿	
	If yes, are your premiums current?	Yes •	No O N/A O	(if no, see Instructions)
	General liability insurance?	Yes 💿	No 🔘	
	If yes, are your premiums current?	Yes 💿	No O N/A O	(if no, see Instructions)
j.	Has a plan of reorganization been filed with the court?	Yes 🔿	No 💿	
k.	Has a disclosure statement been filed with the court?	Yes 🔿	No 💿	
1.	Are you current with quarterly U.S. Trustee fees as set forth under 28 U.S.C. § 1930?	Yes •	No 🔿	

# Case 24-10453-BFK Doc 490 Filed 05/08/24 Entered 05/08/24 17:51:32 Desc Main Page 15 of 24


Document
Debtor's Name ENVIVA MLP INTERNATIONAL HOLDINGS, LLC

Case No. 24-10464


Pa	rt 8: Individual Chapter 11 Debtors (Only)						
a.	Gross income (receipts) from salary and wages	\$0					
b.	Gross income (receipts) from self-employment	<del></del>					
c.	Gross income from all other sources	<del></del>					
d.	Total income in the reporting period (a+b+c)	\$0					
e.	Payroll deductions	<del></del>					
f.	Self-employment related expenses	<del></del>					
g.	Living expenses	\$0					
h.	All other expenses	<del></del>					
i.	Total expenses in the reporting period (e+f+g+h)	\$0					
j.	Difference between total income and total expenses (d-i)	\$0					
k.	List the total amount of all postpetition debts that are past due	\$0					
1.	Are you required to pay any Domestic Support Obligations as defined by 11 U.S.C § 101(14A)?	Yes ○ No •					
m.	If yes, have you made all Domestic Support Obligation payments?	Yes O No N/A •					
thr besis is law ma Ex Re ww	704, 1106, and 1107. The United States Trustee will use this information S.C. § 1930(a)(6). The United States Trustee will also use this information ough the bankruptcy system, including the likelihood of a plan of reorganing prosecuted in good faith. This information may be disclosed to a bankreeded to perform the trustee's or examiner's duties or to the appropriate of the enforcement agency when the information indicates a violation or poter due for routine purposes. For a discussion of the types of routine disclosure ecutive Office for United States Trustee's systems of records notice, UST cords." See 71 Fed. Reg. 59,818 et seq. (Oct. 11, 2006). A copy of the now, justice.gov/ust/eo/rules_regulations/index.htm. Failure to provide this noversion of your bankruptcy case or other action by the United States Trustee's Trustee's the United States Trustee's regulations of your bankruptcy case or other action by the United States Trustee's Trustee's regulations of your bankruptcy case or other action by the United States Trustee's regulations of your bankruptcy case or other action by the United States Trustee's regulations of your bankruptcy case or other action by the United States Trustee's regulations of your bankruptcy case or other action by the United States Trustee's regulations of your bankruptcy case or other action by the United States Trustee's regulations of your bankruptcy case or other action by the United States Trustee's regulations of your bankruptcy case or other action by the United States Trustee's regulations of your bankruptcy case or other action by the United States Trustee's regulations of your bankruptcy case or other action by the United States Trustee's regulations of your bankruptcy case or other action by the United States Trustee's regulations of your bankruptcy case or other action by the United States Trustee's regulations of your bankruptcy case or other action by the United States Trustee's regulations of your bankruptcy case or other action by the United States Trustee's regulat	on to evaluate a chapter 11 debtor's progress nization being confirmed and whether the case is kruptcy trustee or examiner when the information rederal, state, local, regulatory, tribal, or foreign atial violation of law. Other disclosures may be resent that may be made, you may consult the 2-001, "Bankruptcy Case Files and Associated otice may be obtained at the following link: http://s information could result in the dismissal or					
I declare under penalty of perjury that the foregoing Monthly Operating Report and its supporting documentation are true and correct and that I have been authorized to sign this report on behalf of the estate.							
/s/	James Geraghty James	es Geraghty					
Sig	nature of Responsible Party Printed	l Name of Responsible Party					
Ex	ecutive Vice President, Finance 05/08	3/2024					

Date


Title



PageOnePartOne





PageOnePartTwo




PageTwoPartOne

PageTwoPartTwo







# Case 24-10453-BFK Doc 490 Filed 05/08/24 Entered 05/08/24 17:51:32 Desc Main Document Page 19 of 24

UNITED STATES BANKRUPTCY COURT DISTRICT OF EASTERN VIRGINA

In re: Enviva Inc., et al Case No: 24-10453

Balance Sheets of the Debtor Entities as of March 31, 2024

No.   Part   No.   Part   No.   Part   Par	c	Case Number	24-70505	24-10453	24-10456	24-10467	24-10457	24-10455	24-10458	24-10466	24-10470	24-10463	24-10461
CURRENT ASSETS			Enviva Pellets, LLC	Enviva Inc.		Enviva, LP					Enviva Holdings, LP	Enviva GP, LLC	Enviva Management Company, LLC
Cash and can equinering   \$   \$   \$   \$   \$   \$   \$   \$   \$													
Cache and cash equinments   \$ 21,001   \$ 20,0486,51   \$ 0.8   \$ 1.048,0973   \$ 22,01056   \$ 137,761   \$ 22,228   \$ 0.9   \$ 1,004   \$ 0.0   \$ 1,004   \$ 0.0   \$ 0.0   \$ 0.0000   \$ 0.0000   \$ 0.0000   \$ 0.0000   \$ 0.0000   \$ 0.0000   \$ 0													
Accounts receivable   G.251.468   Z.100.6184   Z.100.688   T.100.689   T.100.689   T.100.689   Z.100.689   Z.100													
Invancione   3,586,252			. ,							. ,		\$ -	\$ 1,474,145
Propest personate seases   1,000,000,000,000,000,000,000,000,000,0				21,306,184						-	-	-	
Property plant and equipment, net   48,919,026   16,78,787   8,234   60,606   16,78,787   10,586,357   155,387   10,586,852   1,20,003   1,20			33,586,252	-	4,712,083		3,003,057	6,047,959	29,871	-	-	-	
TOTAL CURRENT LABILITIES  A65984,147 7,627,212 214,244,633 - 152,243,854 124,549,931 96,623,737 10,656,852 11,678,983 - 14,64,775 9,783,475 1,784,			0.004.505	40,000,454	4 544 700		0.075.040	4 000 054	455.007		400 000	-	
Property, plant and equipment, net 669,844,147 7,627,212 214,244,633 - 152,243,854 124,549,931 96,623,737 10,656,852 11,678,963 - 40,654,975 10												-	1.474.145
Part	TOTAL CURRENT ASSETS		48,790,226	61,757,879	8,234,469	100,073,875	7,158,475	8,152,091	437,496	(174)	2,105,283	-	1,474,145
Intangible assets, net Related-party receivables 1,017.752.927 2,328.658,857 105.022.355 1,873.276.5299 8,432.916 91,825.814 826.616 241,666.729 77,127.405 255 1,000 1,	Property, plant and equipment, net		659,844,147	7,627,212	214,244,633		152,243,854	124,549,931	96,623,737	10,656,852	11,678,983	-	4,890,922
Related-party merivables   1,017,752,927   2,226,658,687   105,022,335   1,673,276,929   8,432,916   91,825,814   826,616   2, 241,666,729   77,127,405   265   265   20,009   223,959,881   768,301,261   12,242,905   1,395,213,806   5   228,682,311   105,795,909   10,666,678   229,645,604   225,344,682   227,000   225,344,682   227,000   223,000,894	Operating lease right-of-use assets		23,869,264	38,968,613	7,953,696	-	8,379,763	4,154,475	6,654,890	-	-	-	-
Related-party merivables   1,017,752,927   2,226,658,687   105,022,335   1,673,276,929   8,432,916   91,825,814   826,616   2, 241,666,729   77,127,405   265   265   20,009   223,959,881   768,301,261   12,242,905   1,395,213,806   5   228,682,311   105,795,909   10,666,678   229,645,604   225,344,682   227,000   225,344,682   227,000   223,000,894	Intensible accete net						118.864						
Comment   123 475,023   12,242,905   1,395,213,806   1,253,170	9 ,		1 017 752 027	2 226 650 607		1 672 276 020	-1	01 925 914			241 666 720	77 127 406	265,234,192
Current portion of indirected payable   1,000,000,000   1,000,000   1,000,000   1,000,000   1,000,000   1,000,00						1,073,270,929	0,432,910		020,010			77,127,405	203,234,192
TOTAL ASSETS \$ 1,974,216,445 \$ 3,326,788,675 \$ 347,698,038 \$ 3,234,564,610 \$ 176,333,872 \$ 228,682,311 \$ 105,795,909 \$ 10,656,678 \$ 259,545,604 \$ 255,344,692 \$ 271  LIABILITIES AND EQUITY  CURRENT LIABILITIES  Accounts payable \$ 2,600,939 \$ 2,546,431 \$ 388,109 \$ 1,238,032 \$ 725,042 \$ 229,201 \$ 66,416 \$ - \$ - \$ - \$ \$ - \$ \$ Accounts payable for the following of the first payable for the following of the first payable for the following of the first payable for	9					1 305 213 806			1 253 170			178 217 287	
LIABILITIES AND EQUITY           CURRENT LIABILITIES           Accorded plabilities and other current liabilities         \$ 2,800,939         \$ 2,546,431         \$ 388,109         \$ 1,238,032         \$ 725,042         \$ 229,201         \$ 66,416         \$ \$ \$ \$ \$ \$ \$ \$ \$ \$ \$           Accorded liabilities and other current liabilities         14,096,124         11,454,338         1,786,966         13,747,945         2,934,423         1,802,953         434,905         - \$ \$ \$ \$ \$ \$ \$ \$ \$ \$ \$ \$         \$ 70,000,000         - \$ \$ \$ \$ \$ \$ \$ \$ \$ \$ \$ \$ \$ \$ \$ \$ \$ \$ \$	Other long-term assets		220,303,001	700,001,201	12,242,300	1,000,210,000	_	_	1,255,176	_	4,004,000	170,217,207	_
CURRENT LIABILITIES  Accounts payable \$ 2,600,939 \$ 2,546,431 \$ 388,109 \$ 1,238,032 \$ 725,042 \$ 229,201 \$ 66,416 \$ - \$ - \$ - \$ - \$ 7 Current portion of interest payable and other current liabilities and there current liabilities and there current liabilities and the current liabilities a	TOTAL ASSETS		1,974,216,445 \$	3,326,788,675	\$ 347,698,038 \$	3,234,564,610 \$	176,333,872	\$ 228,682,311 \$	105,795,909	\$ 10,656,678	\$ 259,545,604	\$ 255,344,692	\$ 271,599,259
Accounts payable \$ 2,600,939 \$ 2,546,431 \$ 388,109 \$ 1,238,032 \$ 725,042 \$ 229,201 \$ 66,416 \$ - \$ - \$ - \$ - \$ Accounts payable 14,096,124 11,454,338 1,786,986 13,747,945 2,934,423 1,802,953 434,905	LIABILITIES AND EQUITY												
Accrued liabilities and other current liabilities and other current liabilities and other current	CURRENT LIABILITIES												
Current portion of interest payable 6,129 2,233,077	Accounts payable		\$ 2,600,939 \$	2,546,431	\$ 388,109 \$	1,238,032 \$	725,042	\$ 229,201 \$	66,416	\$ -	\$ -	\$ -	\$ 26,714
Current portion of long-term debt and finance lease obligations 3,024,965 812,038,324	Accrued liabilities and other current liabilities		14,096,124	11,454,338	1,786,986	13,747,945	2,934,423	1,802,953	434,905	-	-	-	7,800,918
TOTAL CURRENT LIABILITIES 19,728,157 828,272,170 2,175,095 14,985,977 3,659,465 2,032,154 501,321 7  Deferred tax liability, net - 1,503,044	Current portion of interest payable		6,129	2,233,077	-		-		-	-	-	-	
Deferred tax liability, net Related-party payables 16,482,680 59,198,787 4,198,048 25,746,062 6,273,443 2,312,424 342,735 1,610,268 2,270,503 - 1 TOTAL LIABILITIES 36,210,837 888,974,001 6,373,143 40,732,039 9,932,908 4,344,578 844,056 1,610,668 2,270,503 - 9  Liabilities Subject to Compromise 1,232,949,550 2,565,292,700 245,489,669 1,740,117,675 350,459,680 226,361,532 88,033,570 47,278,204 83,486,069 131,044,398 392 TOTAL LIABILITIES INCLUDING LSTC: 1,269,160,387 3,454,266,701 251,842,812 1,760,849,714 360,392,588 230,706,110 98,877,626 48,888,472 85,756,572 131,044,398 402  EQUITY Total Enviva Inc.'s equity 705,056,058 (127,478,026) 95,855,226 1,453,714,896 (184,058,716) (2,023,799) 6,918,283 (38,231,794) 173,789,032 124,300,294 (130)	Current portion of long-term debt and finance lease oblig	gations	3,024,965		-		-	-	-	-	-	-	
Related-party payables 16,482,680 59,198,787 4,198,048 25,746,062 6,273,443 2,312,424 342,735 1,610,268 2,270,503 - 1  TOTAL LIABILITIES 36,210,837 888,974,001 6,373,143 40,732,039 9,932,908 4,344,578 844,056 1,610,268 2,270,503 - 9  Liabilities Subject to Compromise 1,232,949,550 2,565,292,700 245,469,669 1,740,117,675 350,459,680 226,361,532 98,033,570 47,278,204 83,486,069 131,044,398 392  TOTAL LIABILITIES INCLUDING LSTC: 1,269,160,387 3,454,266,701 251,842,812 1,780,849,714 360,392,588 230,706,110 98,877,626 48,888,472 85,756,572 131,044,398 402  EQUITY  Total Enviva Inc.'s equity 705,056,058 (127,478,026) 95,855,226 1,453,714,896 (184,058,716) (2,023,799) 6,918,283 (38,231,794) 173,789,032 124,300,294 (130,000)	TOTAL CURRENT LIABILITIES		19,728,157	828,272,170	2,175,095	14,985,977	3,659,465	2,032,154	501,321	-	-	-	7,827,632
TOTAL LIABILITIES 36,210,837 888,974,001 6,373,143 40,732,039 9,932,908 4,344,578 844,056 1,610,268 2,270,503 - 9  Liabilities Subject to Compromise 1,232,949,550 2,565,292,700 245,469,669 1,740,117,675 350,459,680 226,361,532 98,033,570 47,278,204 83,486,069 131,044,398 392  TOTAL LIABILITIES INCLUDING LSTC: 1,269,160,387 3,454,266,701 251,842,812 1,780,849,714 360,392,588 230,706,110 98,877,626 48,888,472 85,756,572 131,044,398 402  EQUITY  Total Enviva Inc.'s equity 705,056,058 (127,478,026) 95,855,226 1,453,714,896 (184,058,716) (2,023,799) 6,918,283 (38,231,794) 173,789,032 124,300,294 (130,000)	Deferred tax liability, net		_	1,503,044	-	-	_	_	_	-	-	_	_
Liabilities Subject to Compromise 1,232,949,550 2,565,292,700 245,469,669 1,740,117,675 350,459,680 226,361,532 98,033,570 47,278,204 83,486,069 131,044,398 392  TOTAL LIABILITIES INCLUDING LSTC: 1,269,160,387 3,454,266,701 251,842,812 1,780,849,714 360,392,588 230,706,110 98,877,626 48,888,472 85,756,572 131,044,398 402  EQUITY  Total Enviva Inc.'s equity 705,056,058 (127,478,026) 95,855,226 1,453,714,896 (184,058,716) (2,023,799) 6,918,283 (38,231,794) 173,789,032 124,300,294 (130,043,043,043,043,043,043,043,043,043,0	Related-party payables		16,482,680	59,198,787	4,198,048	25,746,062	6,273,443	2,312,424	342,735	1,610,268	2,270,503	-	1,845,418
TOTAL LIABILITIES INCLUDING LSTC: 1,269,160,387 3,454,266,701 251,842,812 1,780,849,714 360,392,588 230,706,110 98,877,626 48,888,472 85,756,572 131,044,398 402  EQUITY Total Enviva Inc.'s equity 705,056,058 (127,478,026) 95,855,226 1,453,714,896 (184,058,716) (2,023,799) 6,918,283 (38,231,794) 173,789,032 124,300,294 (130,058,716)	TOTAL LIABILITIES		36,210,837	888,974,001	6,373,143	40,732,039	9,932,908	4,344,578	844,056	1,610,268	2,270,503	-	9,673,050
EQUITY Total Enviva Inc.'s equity 705,056,058 (127,478,026) 95,855,226 1,453,714,896 (184,058,716) (2,023,799) 6,918,283 (38,231,794) 173,789,032 124,300,294 (130,032)	Liabilities Subject to Compromise		1.232.949.550	2.565.292.700	245.469.669	1.740.117.675	350.459.680	226.361.532	98.033.570	47.278.204	83.486.069	131.044.398	392.842.667
Total Enviva Inc.'s equity 705,056,058 (127,478,026) 95,855,226 1,453,714,896 (184,058,716) (2,023,799) 6,918,283 (38,231,794) 173,789,032 124,300,294 (130,023,033)						, , , , , , , ,		-11 11				. ,. ,	402,515,717
Total Enviva Inc.'s equity 705,056,058 (127,478,026) 95,855,226 1,453,714,896 (184,058,716) (2,023,799) 6,918,283 (38,231,794) 173,789,032 124,300,294 (130,023,033)	EQUITY												
			705.056.058	(127,478,026)	95.855.226	1.453.714.896	(184.058.716)	(2.023.799)	6.918.283	(38.231.794)	173.789.032	124.300.294	(130,916,458)
						, , , ,							(130,916,458)
TOTAL LIABILITIES AND EQUITY \$ 1,974,216,445 \$ 3,326,788,675 \$ 347,698,038 \$ 3,234,564,610 \$ 176,333,872 \$ 228,682,311 \$ 105,795,909 \$ 10,656,678 \$ 259,545,604 \$ 255,344,692 \$ 271	TOTAL LIABILITIES AND EQUITY		1.974.216.445 \$	3.326.788.675	\$ 347.698.038 \$	3.234.564.610 \$	176.333.872	\$ 228.682.311 \$	105.795.909	\$ 10.656.678	\$ 259.545.604	\$ 255.344.692	\$ 271,599,259

# Case 24-10453-BFK Doc 490 Filed 05/08/24 Entered 05/08/24 17:51:32 Desc Main Document Page 20 of 24

UNITED STATES BANKRUPTCY COURT DISTRICT OF EASTERN VIRGINA

In re: Enviva Inc., et al Case No: 24-10453 Balance Sheets of the Debtor Entities as of March 31, 2024

Ca	ase Number	24-10460	24-10459	24-10472	24-10462	24-10465	24-10469	24-10471	24-10473	24-10454	24-10464	
		Enviva Aircraft Holdings Corp.	Enviva Shipping Holdings, LLC	Enviva Partners Finance Corp.	Enviva Energy Services, LLC	Enviva Holdings GP, LLC	Enviva Development Finance Company, LLC	Enviva Pellets Epes, LLC	Enviva Pellets Epes Finance Company, LLC	Enviva Pellets Epes Holdings, LLC	Enviva MLP International Holdings, LLC	Debtor Total
In US \$ Unless Otherwise Indicated											Holdings, LLC	
Assets												
Current Assets												
Cash and cash equivalents		\$ -	\$ -	\$ -	\$	- \$ -	\$	- \$ 761,811	\$ 427,914	\$ - \$	147,358,031	\$ 172,836,799
Accounts receivable			-							-	-	144,267,407
Inventories			-	-					-	-	-	78,457,187
Short-term customer assets		-	-	-					-	-	-	21,466,082
Prepaid expenses and other current assets		-		-				- 257		-	-	35,704,303
TOTAL CURRENT ASSETS		-	-	-		-		- 762,068	427,914	-	147,358,031	452,731,778
Property, plant and equipment, net		1,533,988	-	-				- 286,573,493	-	-	-	1,570,467,752
Operating lease right-of-use assets		-	-	-		-		- 6,846	-	-	-	89,987,547
Intangible assets, net		-	-	-						-		118,864
Related-party receivables		-	-	-			15,312,840	7,805,662	31,586,228	-	389,061,523	6,251,590,803
Long-term restricted cash		-	-	-					-	-	-	123,475,023
Other long-term assets		1,515,000	1,755,200	-		-			-	-	-	2,586,553,119
TOTAL ASSETS		\$ 3,048,988	\$ 1,755,200	\$ -	\$	- \$ -	\$ 15,312,840	295,148,069	\$ 32,014,142	s - s	536,419,554	\$ 11,074,924,886
LIABILITIES AND EQUITY												
CURRENT LIABILITIES												
Accounts payable		\$ -	\$ -	\$ -	\$	- \$ -	\$	- \$ 5,447,338	\$ -	\$ - \$	-	\$ 13,268,222
Accrued liabilities and other current liabilities								- 8,396,355	-		32,970	62,487,917
Current portion of interest payable			-					- 133,011	245,356	-	-	2,617,573
Current portion of long-term debt and finance lease obliga-	ations		-					- 40,570,740	30,402,404			886,036,433
TOTAL CURRENT LIABILITIES		-	-	-		-		- 54,547,444	30,647,760	-	32,970	964,410,145
Deferred tax liability, net		-	-	-						-	-	1,503,044
Related-party payables		-	-	-			278			-	160,882,756	284,105,046
TOTAL LIABILITIES		-	-	-			278	3 57,489,088	30,647,760	-	160,915,726	1,250,018,235
Liabilities Subject to Compromise		3,842,296	-	300			1,112	2 228,977,249	2,679,075	-	376,046,559	7,724,882,305
TOTAL LIABILITIES INCLUDING LSTC:		3,842,296	-	300		-	1,390	286,466,337	33,326,835	-	536,962,285	8,974,900,540
EQUITY												
Total Enviva Inc.'s equity		(793,308)		(300)			15,311,450			-	(542,731	2,100,024,346
TOTAL ENVIVA INC.'S EQUITY		(793,308)		(300)		-	15,311,450			-	(542,731	2,100,024,346
TOTAL LIABILITIES AND EQUITY		\$ 3,048,988	\$ 1,755,200	\$ -	\$	- \$ -	\$ 15,312,840	\$ 295,148,069	\$ 32,014,142	\$ - \$	536,419,554	\$ 11,074,924,886

# Case 24-10453-BFK Doc 490 Filed 05/08/24 Entered 05/08/24 17:51:32 Desc Main Document Page 21 of 24

UNITED STATES BANKRUPTCY COURT DISTRICT OF EASTERN VIRGINA

In re: Enviva Inc., et al Case No: 24-10453

Statements of Income (Loss) of the Debtor Entities for the Period from March 13 through March 31, 2024

	Case Number	24-70505	24-10453	24-10456	24-10467	24-10457	24-10455	24-10458	24-10466	24-10470	24-10463	24-10461
		Enviva Pellets, LLC	Enviva Inc.	Enviva Pellets Lucedale, LLC	Enviva, LP	Enviva Pellets Waycross, LLC	Enviva Pellets Greenwood, LLC	Enviva Port of Pascagoula, LLC	Enviva Pellets Bond, LLC	Enviva Holdings, LP	Enviva GP, LLC	Enviva Management Company, LLC
In US \$ Unless Otherwise Indicated								- 1				
Revenue		\$ 20,030,602 \$	- \$	4,728,178 \$	69,350,035 \$	- 9	2,932,960	-	\$ -	\$ -	5	- \$ -
Operating Costs and Expenses		23,987,791	722,238	4,944,264	60,654,232	7,496,421	3,601,935	637,265				<u> </u>
Operating Income		(3,957,189)	(722,238)	(216,086)	8,695,803	(7,496,421)	(668,975)	(637,265)				
Other Expense Items												
Marketing, General & Administrative Expenses		10,103	4,315,258		31,009				21,036	372,191		
Reorganization items			42,676,289									
Other income and expense		11,448	229,432	(26)	(166,085)	(639)	173		150	-		- (196)
Total Other Expense Items		21,551	47,220,979	(26)	(135,076)	(639)	173		21,186	372,191		- (196)
Income (loss) before provision for income tax		(3,978,740)	(47,943,217)	(216,060)	8,830,879	(7,495,782)	(669,148)	(637,265)	(21,186)	(372,191)		- 196
Income tax expense												
Net Income (Loss)		\$ (3,978,740) \$	(47,943,217) \$	(216,060) \$	8,830,879 \$	(7,495,782) \$	(669,148) \$	(637,265)	\$ (21,186)	\$ (372,191)	\$	- \$ 196

# Case 24-10453-BFK Doc 490 Filed 05/08/24 Entered 05/08/24 17:51:32 Desc Main Document Page 22 of 24

UNITED STATES BANKRUPTCY COURT DISTRICT OF EASTERN VIRGINA

In re: Enviva Inc., et al Case No: 24-10453

Statements of Income (Loss) of the Debtor Entities for the Period from March 13 through March 31, 2024

	Case Number	24-10460	24-10459	24-10472	24-10462	24-10465	24-104	169	24-10471	24-10473	24-10454	24-10464	
In US S Unless Otherwise Indicated		Enviva Aircraft Holdings Corp.	Enviva Shipping Holdings, LLC	Enviva Partners Finance Corp.	Enviva Energy Services, LLC	Enviva Holdings GP, LLC	Enviva Develo		Enviva Pellets Epes, LLC	Enviva Pellets Epes Finance Company, LLC	Enviva Pellets Epes Holdings, LLC	Enviva MLP International Holdings, LLC	Debtor Total
Revenue		\$ -:	\$ -:	-	\$	- \$	- \$	- \$		· \$ -	\$ -	\$ -	\$ 97,041,775
Operating Costs and Expenses						-		-	953				102,045,099
Operating Income							-		(953				(5,003,324)
Other Expense Items													
Marketing, General & Administrative Expenses		37,307					-	-	139,470	-		-	4,926,374
Reorganization items							-	-				-	42,676,289
Other income and expense							-	(22,001)	(706			55,976	107,526
Total Other Expense Items		37,307					-	(22,001)	138,764	-		55,976	47,710,189
Income (loss) before provision for income tax		(37,307)					-	22,001	(139,717	-		(55,976)	(52,713,513)
Income tax expense							-					-	-
Net Income (Loss)		\$ (37,307)	\$ -:		\$	- \$	- \$	22,001 \$	(139,717	) \$ -	\$ -	(55,976)	\$ (52,713,513)

# Case 24-10453-BFK Doc 490 Filed 05/08/24 Entered 05/08/24 17:51:32 Desc Main Document Page 23 of 24

UNITED STATES BANKRUPTCY COURT DISTRICT OF EASTERN VIRGINA

In re: Enviva Inc., et al Case No: 24-10453

Debtor Cash Receipts and Disbursements for the Period from March 13 through March 31, 2024

	Case Number	24-70505	24-10453	24-10456	24-10467	24-10457	24-10455	24-10458	24-10466	24-10470	24-10463	24-1	10461
In US \$ Unless Otherwise Indicated		Enviva Pellets, LLC	Enviva Inc.	Enviva Pellets Lucedale, LLC	Enviva, LP	Enviva Pellets Waycross, LLC	Enviva Pellets Greenwood, LLC	Enviva Port of Pascagoula, LLC	Enviva Pellets Bond, LLC	Enviva Holdings, LP	Enviva GP, LLC		anagement any, LLC
Beginning Cash/Restricted Cash Balance	:	\$ 65,940	\$ 9,666,567	\$ - \$	52 \$	- 5	-	\$	- \$ 61	\$ 736 5	5	- \$	522,569
Receipts	[1]	1,825	32,853,108	-	16,915,244	-	-			-		-	29,484
Disbursements	[2]	(59,619)	(586,901)	-	(484)	(255)	-		- (235	(255)		-	(3,030,897)
MOR Form Ending Balance		\$ 8,146	\$ 41,932,774	\$ - \$	16,914,813 \$	(255)	-	\$	- \$ (174	\$ 480 5	5	- \$	(2,478,844)
Reconciling items excluded from MOR F	orm												
Intercompany	[3]	12,855	(21,029,783)	-	(16,914,760)	255	-			1,944,000		-	4,000,010
FX, Timing Adjustment & Other	[4]	-	(53,451)	-	(2)	-	-			-		-	(47,021)
Ending Cash Book Balance		\$ 21,001	\$ 20,849,541	\$ - \$	50 \$	- 5	-	\$	- \$ (174	\$ 1,944,480	5	- \$	1,474,145

### Notes

- [2] Third party receipts consist primarily of pellet receipts from customers, demurrage and cost-to-cover receipts and other miscellaneous receipts
  [2] Third party disbursements consist of plant, port and corporate operating costs and includes payments made by debtor entities to an operating non-debtor subsidiary for services performed
- [3] Primarily intercompany transfers among debtor entities
- [4] Consists of dollar amounts outstanding at month end or variances in FX translation amounts

# Case 24-10453-BFK Doc 490 Filed 05/08/24 Entered 05/08/24 17:51:32 Desc Main Document Page 24 of 24

UNITED STATES BANKRUPTCY COURT DISTRICT OF EASTERN VIRGINA

In re: Enviva Inc., et al Case No: 24-10453

Debtor Cash Receipts and Disbursements for the Period from March 13 through March 31, 2024

	Case Number	24-10460	24-10459	24-10472	24-10462	24-10465	24-10469	24-10471	24-10473	24-10454	24-10464	
In US \$ Unless Otherwise Indicated		Enviva Aircraft Holdings Corp.	Enviva Shipping Holdings, LLC	Enviva Partners Finance Corp.	Enviva Energy Services, LLC	Enviva Holdings GP, LLC	Enviva Development Finance Company, LLC	Enviva Pollete Enec	Enviva Pellets Epes Finance Company, LLC	Enviva Pellets Epes Holdings, LLC	Enviva MLP International Holdings, LLC	Debtor Total
Beginning Cash/Restricted Cash Balance	e	\$	- \$	- \$ -	\$	- \$ -	\$ -	\$ 777,102	\$ 185,924	\$ -	\$ 13,854,218	\$ 25,073,170
Receipts	[1]		-			-		-	241,990	-	159,098,141	209,139,792
Disbursements	[2]		-	-		-	(278)	(15,291)	-	-	(57,444,871)	(61,139,087)
MOR Form Ending Balance		\$	- \$	- \$ -	\$	- \$	\$ (278)	\$ 761,811	\$ 427,914	\$ -	\$ 115,507,488	\$ 173,073,875
Reconciling items excluded from MOR F	Form											
Intercompany	[3]		-	-		-	278	-	-	-	31,987,145	-
FX, Timing Adjustment & Other	[4]		-			-	-	-	-	-	(136,602)	(237,076)
Ending Cash Book Balance		Ś	- Ś	- \$ -	Ś	- \$ ·	· \$ -	\$ 761.811	\$ 427,914	\$ -	\$ 147.358.031	\$ 172.836.799

- [2] Third party receipts consist primarily of pellet receipts from customers, demurrage and cost-to-cover receipts and other miscellaneous receipts
  [2] Third party disbursements consist of plant, port and corporate operating costs and includes payments made by debtor entities to an operating non-debtor subsidiary for services performed
- [3] Primarily intercompany transfers among debtor entities
- [4] Consists of dollar amounts outstanding at month end or variances in FX translation amounts